

## Direct and Inverse Proportion Topic Test 4 (20 minutes)

	c is inversely proportional to $d$ . When $c=$ 1.6, $d=$ 5				
	Work out $c$ when $d=2$ [3 marks				
	Answer				
	The time that Ella takes in minutes to drive to work is inversely proportional to her average speed in miles per hour.				
	It takes Ella 40 minutes when her average speed is 25 mph.				
	One day Ella leaves her home at 8 am and travels at an average speed of 30 mph.				
	What time will she arrive at work?  [4 marks				
	Answer				

**3** (a) Two of the graphs below show that y is directly proportional to x.

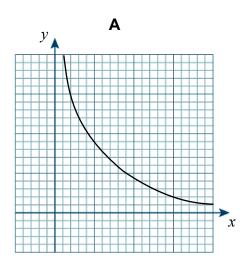
[1 mark]

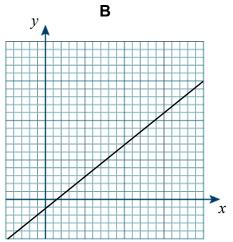
These graphs are \_\_\_\_\_ and \_\_\_\_

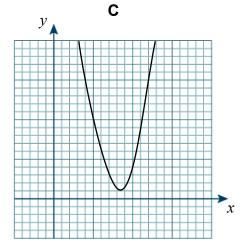
**3 (b)** Two of the graphs below show that y is inversely proportional to x.

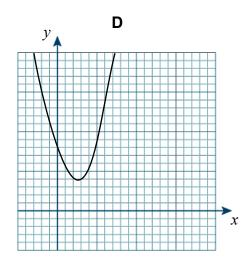
[1 mark]

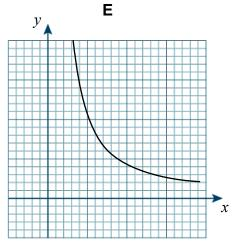
These graphs are \_\_\_\_\_ and \_\_\_\_

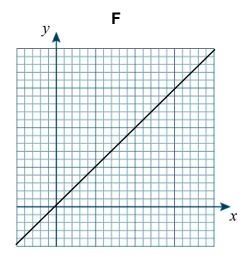












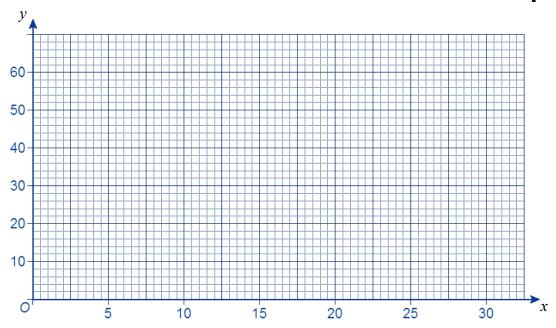
4	m is directly proportional to When $m = 4.5$ , $n = 3$		
4 (a)	Write an equation for <i>m</i> in		[3 marks]
		Answer _	
4 (b)	Work out $m$ when $n = 5$		[1 mark]
		Answer _	
4 (c)	Work out $n$ when $m = 3$		[1 mark]
		Answer _	

5 y is directly proportional to x.

When 
$$y = 12$$
,  $x = 6$ 

**5** (a) Draw a graph that you can use to find x when you are given a value of y.

[2 marks]



**5 (b)** Use your graph to work out x when y = 40

[1 mark]

Answer

**END OF QUESTIONS**